SGPD5650C8

Technical Data Sheet

5mm Silicon PIN Photodiode: SGPD5650C8

Features

- . Fast response time
- . High photo sensitivity
- . Small junction capacitance
- . Pb free
- . The product itself will remain within RoHS compliant version.

Descriptions

SGPD5650C8 is a high speed and high sensitive PIN photodiode in a 5mm lens plastic package. The device is sensitive to red light.

Applications

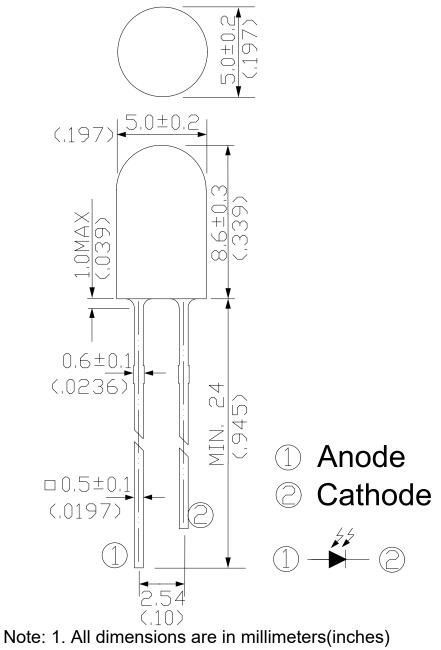
- . High speed photo detector
- . Security system
- . Fiber Amplifier
- . Optoelectronic switch



深圳市数冠电子科技有限公司

Package Dimensions

SHUGUAN



2. Tolerances unless dimensions $\pm 0.25 \text{mm}(.01")$

| (1a 25 C) | | | | | | | |
|----------------------------|--------|----------------|-------|--|--|--|--|
| Parameter | Symbol | Rating | Units | | | | |
| Reverse Voltage | VR | 30 | V | | | | |
| Power Dissipation | Pd | 150 | mW | | | | |
| Lead Soldering Temperature | Tsol | 260 | °C | | | | |
| Operating Temperature | Topr | -25 ~ +85 | °C | | | | |
| Storage Temperature | Tstg | $-40 \sim +85$ | °C | | | | |

• Absolute Maximum Ratings (Ta= 25° C)

SHENZHEN SHUGUAN ELECTRONIC TECHNOLOGY CO., LTD. V1.0 2023.02.23

| Parameter | Symbol | Condition | Min. | Тур. | Max. | Units |
|-----------------------------------|--------|---|------|-------|------|-------|
| Range of Spectral Bandwidth | λ 0.5 | | 380 | | 750 | nm |
| Wavelength of Peak Sensitivity | λ p | | | 650 | | nm |
| Open-Circuit Voltage | Voc | Note(1) | | 0.32 | | V |
| Short- Circuit Current | Isc | Note(1) | | 120 | | μA |
| Reverse Light Current | IL | Note(1) V _R =5V | 100 | 120 | | μA |
| Dark Current | Id | Ee=0m W/cm ₂ V _R =10V | | | 10 | nA |
| Reverse Breakdown Voltage | BVR | Ee=0m W/cm2 Ir=100 µ A | 50 | | | V |
| Total Capacitance | Ct | Ee=0m W/cm ₂ V _R =3V f=1MHZ | | 15 | | pF |
| Rise/Fall Time | tr/tf | V _R =10V R _L =1K Ω | | 30/30 | | nS |

■ Electro-Optical Characteristics (Ta=25°C)

Note(1):Parallel light of 1000 Lux illumination is applied by a Tungsten lamp of 2856K

Typical Electro-Optical Characteristics Curves

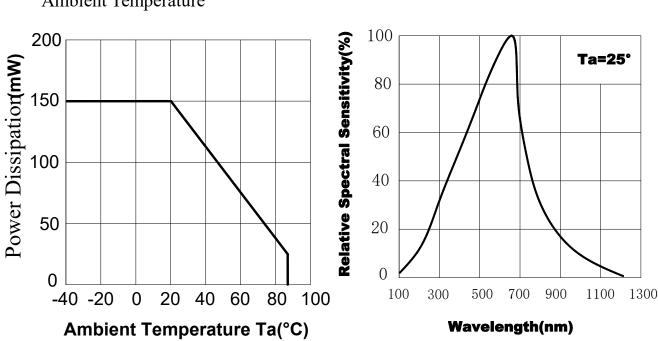


Fig.1 Power Dissipation vs. Ambient Temperature

SHENZHEN SHUGUAN ELECTRONIC TECHNOLOGY CO., LTD. V1.0 2023.02.23

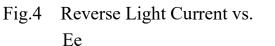
Fig.2 Spectral Sensitivity

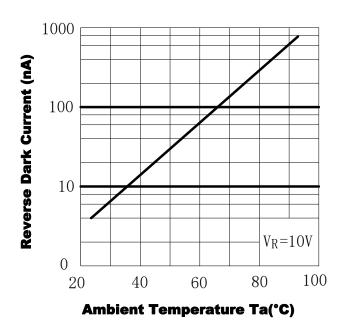
SGPD5650C8

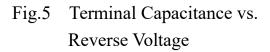
Fig.3 Dark Current vs.

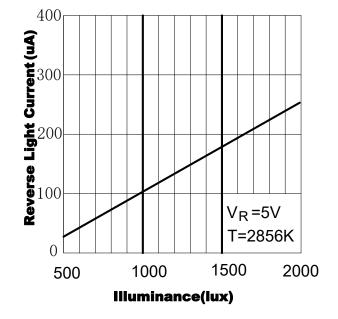
SHUGUAN

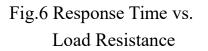
Ambient Temperature

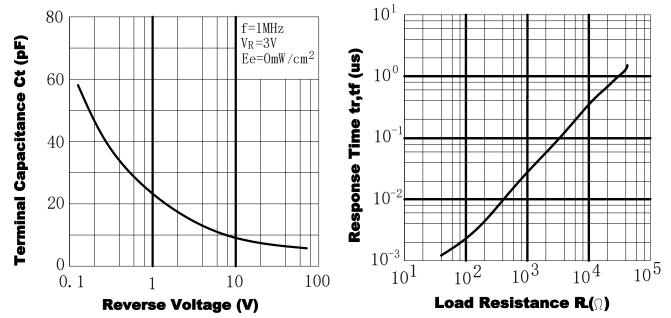












Packing Quantity Specification

1. 1000PCS/1Bag

SHENZHEN SHUGUAN ELECTRONIC TECHNOLOGY CO., LTD. V1.0 2023.02.23

Notes

- 1. Above specification may be changed without notice. SHUGUAN will reserve authority on material change for above specification.
- 2. Before using this product, be sure to test it. The use and storage conditions must not exceed the limit parameters specified in this manual. The company will not be responsible for any damage to the product caused by the use of the product beyond the limit parameters.
- 3. Stored at a temperature not higher than 30° C and humidity not higher than 60%RH, the product shelf life is 6 months. Keeping the product in an airtight container with a desiccant can extend the shelf life of the product to some extent. Poor storage conditions can cause corrosion of product leads or changes in product performance.
- 4. After opening, the product must be used within 168 hours (recommended working environment temperature not higher than 30 °C, humidity not higher than 60%). If it is not used up, the remaining material must be stored in an environment where the temperature is not higher than 30° C and the humidity is not higher than 10%.
- 5. For products that have not been soldered, if the hygroscopic agent or packaging fails, or the product does not meet the above valid storage conditions, baking can play a certain performance recovery effect. Baking conditions: $65 \pm 5^{\circ}$ C, duration 96H.
- 6. Static electricity and surges will cause changes in product characteristics, such as forward voltage reduction, etc. If the situation is serious, it will even damage the product, so effective anti-static measures must be taken during use. All related equipment and machines should be properly grounded, and other measures against static electricity and surges must be taken. The use of anti-static wristbands, anti-static mats, anti-static work clothes, work shoes, gloves, and anti-static containers are all effective measures to prevent static electricity and surges.
- 7. Shaping of the pins must be done before soldering. When shaping, the bending position of the lead must be at least 3mm from the bottom of the encapsulation resin, while avoiding bending the same position multiple times.
- 8. Use a suitable tool to hold the pins in place while shaping to avoid stressing the resin. In particular, the connection part between the pin and the resin cannot be used as a fulcrum. The stress generated in this way will directly damage the light-emitting structure inside the product, resulting in changes in product characteristics or even damage.
- 9. When assembling the product, the distance between the solder holes on the PCB must be strictly matched with the pin spacing of the product.
- 10. Welding should pay special attention to:

(1) Manual soldering: the tip temperature of the soldering iron (up to 30W) should not exceed 350° C; the soldering iron must be grounded, and the static electricity should not exceed the range; the soldering time should not exceed 3 seconds; the soldering position should be at least 3 mm away from the colloid.

(2) Dip soldering: the maximum temperature for dip soldering is 260° C; the dip soldering time does not exceed 5 seconds; the dip soldering position is at least 3 mm away from the colloid.